
Washington Elementary

By February 1 of each year, every school in California is required by state law to publish a School Accountability Report Card (SARC). The SARC contains information about the condition and performance of each California public school. Under the Local Control Funding Formula (LCFF) all local educational agencies (LEAs) are required to prepare a Local Control and Accountability Plan (LCAP), which describes how they intend to meet annual school-specific goals for all pupils, with specific activities to address state and local priorities. Additionally, data reported in an LCAP is to be consistent with data reported in the SARC.

- For more information about SARC requirements, see the California Department of Education (CDE) SARC Web page at http://www.cde.ca.gov/ta/ac/sa/.
- For more information about the LCFF or LCAP, see the CDE LCFF Web page at http://www.cde.ca.gov/fg/aa/c/.
- For additional information about the school, parents/guardianRaia cWnRaia Rd



Last updated: 1/25/2018

A. Conditions of Learning

State Priority: Basic

The SARC provides the following information relevant to the State priority: Basic (Priority 1):

• Degree to which teachers are appropriately assigned and fully credentialed in the subject area and for e su leal ect ar

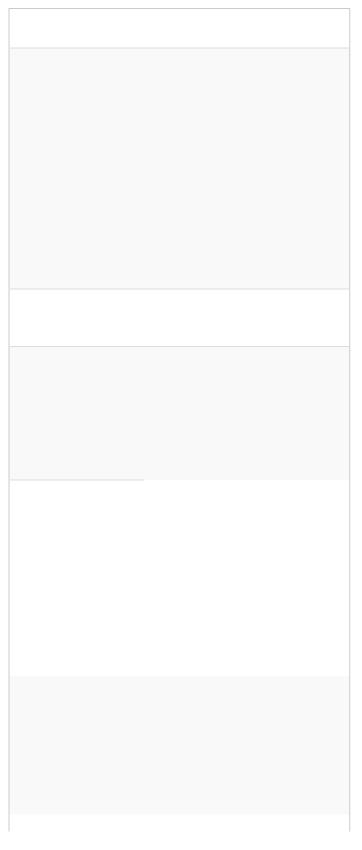
Year and month in which the data were collected: October 2017

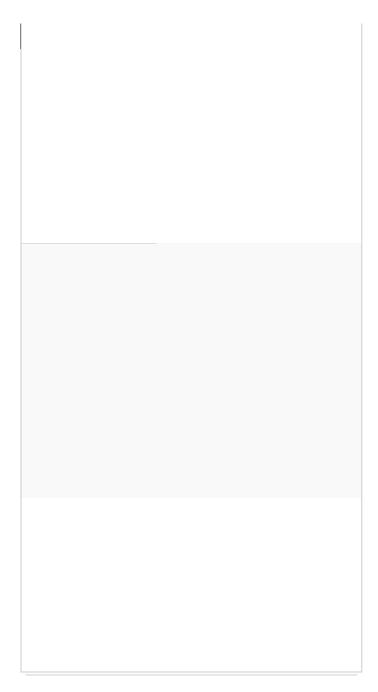
WCCUSD takes great efforts to ensure that all schools are clean, safe, and functional. To assist in this effort, the school uses the Facility Inspection Tool (FIT) developed by the State of California OPSC. Maintenance staff ensures that the repairs necessary to keep the school in good repair and working order are completed in a timely manner. A work order process is used to ensure efficient service and that emergency repairs are given the highest priority. The school personnel also works daily with the custodial staff to develop cleaning schedules to ensure a clean and safe school.

Last updated: 1/23/2018

School Facility Good Repair Status

Year and month of the most recent FIT report: January 2018





Overall Facility Rate

Year and month of the most recent FIT report: January 2018

Grades Five, Eight and Ten

Note: Scores are not shown when the number of students tested is ten or less, either because the number of students in this category is too small for statistical accuracy or to protect student privacy.

Note: The 2016-17 data are not available. The California Department of Education is developing a new science assessment based on the Next Generation Science Standards for California Public Schools (CA NGSS). The new California Science Test (CAST) was piloted in spring 2017. The CST and CMA for Science will no longer be administered.

Note: Science test results include California Standards Tests (CSTs), California Nodified Assessment (CVA), and California Alternate Performance Assessment (CAPA) in grades five, eight, and ten.

State Priority: Other Pupil Outcomes

The SARC provides the following information relevant to the State priority: Other Pupil Outcomes (Priority 8):

• Pupil outcomes in the su

C. Engagement

State Priority: Parental Involvement

The SARC provides the following information relevant to the State priority: Parental Involvement (Priority 3):

• Efforts the school district makes to seek parent input in making decisions for the school district and each schoon a t u y u y u y u

Last updated: 12/14/2017

State Priority: School Climate

The SARC provides the following information relevant to the State priority: School Climate (Priority 6):

- Pupil suspension rates;Pupil expulsion rates; and
- Other local measures on the sense of safety

Suspensions and Expulsions

С

Stilling Salpergesan (School Ylear 20147-118)

Last updated: 1/3/2018

D. Other SARC Information

The information in this section is required to be in the SARC but is not included in the state priorities for LCFF.

Federal Intervention Program (School Year 2017-18)

Last updated: 1/26/2018

Average Class Size and Class Size Distribution (Elementary)

* Number of classes indicates how many classes fall into each size category (a range of total students per class).

Last updated: 1/25/2018

Academic Counselors and Other Support Staff (School Year 2016-17)

*One Full Time Equivalent (FTE) equals one staff member working full time; one FTE could also represent two staff members who each work 50 percent of full time.

Last updated: 1/19/2018

Note: Cells with N/A values do not require data.

Last updated: 1/18/2018

- 21ST CENTURY AFTER SCHOOL PROGRAMS
- ENGLISH LANGUAGE LEARNERS WHOLE CHILD
- LEARNING CENTERS RESPONSE TO INTERVENTION
- SCHOOL SUPPORT-DATA & ACCOUNTABILTY
- VISUAL & PERFORMING ARTS WHOLE CHILD

Last updated: 1/18/2018

Teacher and Administrative Salaries (Fiscal Year 2015-16)

Category	District Amount	State Average For Districts In Same Category
Beginning Teacher Salary	\$41,021	\$47,808
Md-Range Teacher Salary	\$63,219	\$73,555
HighesE		

For detailed information on salaries, see the CDE Certificated Salaries & Benefits Web page at http://www.cde.ca.gov/ds/fd/cs/.

The staff attends targeted professional development offered at Washington and in the district, as well as grade level meetings and monthly Instructional Leadership Team meetings. Quality instruction and instructional leadership are at the heart of the district's achievement efforts. To ensure this, the Academic Support Division engages teachers, administrators and other personnel in ongoing professional development focused on improving teaching and learning. Training is provided to principals and other administrators to improve their ability to provide strong instructional leadership and guide teaching and learning at school sites. A core teacher team attended the Instructional Leadership Team training in the summer of 2015. The principals, in turn, provide support to teachers through staff conferences, opportunities for collaborative study and planning, and individual coaching based on ongoing classroom observations. Teachers and other staff are provided with both on and off-site professional development in all standards based curriculum content areas. Beyond the content areas, professional development is provided in English Language Development, differentiated instruction and educational technology. In addition, training is made available in classroom management and the effective use of assessment data and teacher data teams in meeting the needs of all students. A primary goal of the professional development program is ensuring that all students are served by skilled, highly qualified teachers and that teachers are supported by strong, knowledgeable instructional leaders.

Last updated: 12/14/2017